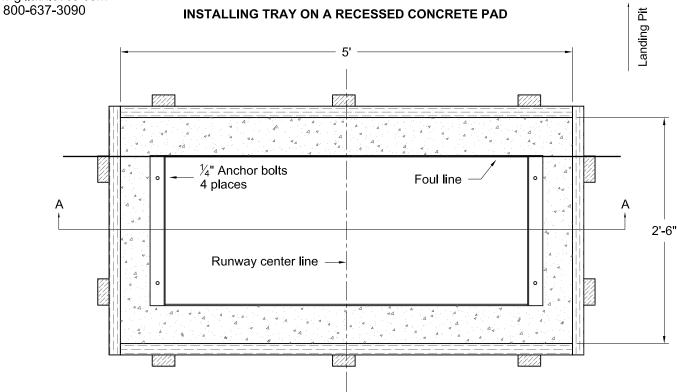


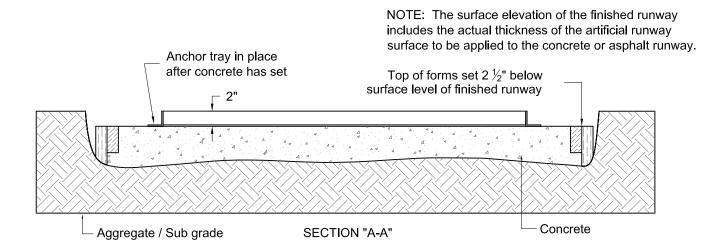
# 442 - 19.5" TAKE OFF BOARD TRAY INSTALLATION INSTRUCTIONS



When positioning tray on base concrete, insure tray sits flat and does not warp when anchored in place. The tray lid should not rock if tray is properly installed. When finishing runway subsurface around the sides of the tray, insure the procedure does not deform the tray sides inward.

The width of the tray must remain 19  $\frac{9}{16}$ " or the lids will not fit with the proper clearance.

NOTE: It is recommended that a drain be installed in the box by drilling a hole in the box to match a PVC pipe drain line through the base concrete. This line can go to a drainage system or a gravel sump. See the Take Off Board Drainage page.

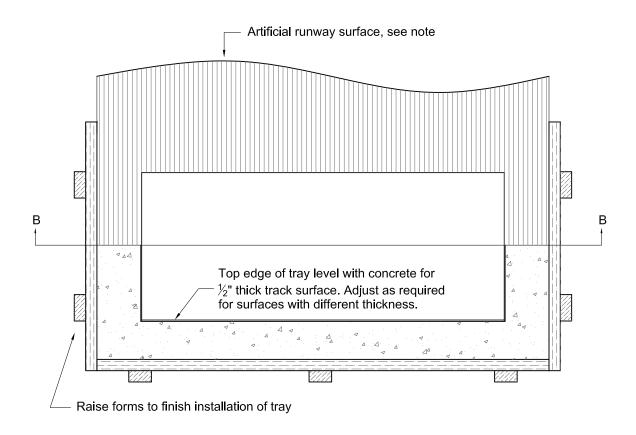


**NOTICE:** All installations should be done by experienced contractors and in accord with all applicable codes, laws and regulations. Suggested installation instructions herein are illustrative only and should be adapted to suit local requirements. Gill Athletics is not responsible for the manner in which these products are installed.



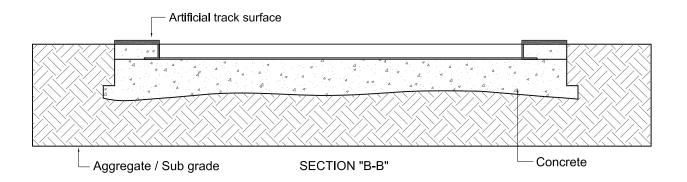


#### FINISHING INSTALLATION



#### NOTE:

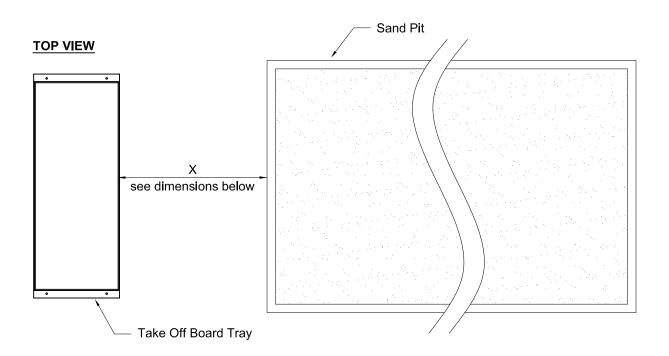
- 1. Artificial runway surface should be trimmed even with the inside edge of the tray.
- 2. If tray is installed in an asphalt runway without an artificial surface, the top edge of the tray should be 1/2" below the asphalt runway.







#### TAKE OFF BOARD LOCATION



#### **Long Jump**

#### NFHS:

High School Girls: 8' High School Boys: 12'

#### Note from NFHS:

Distance from foul line or take off board may be adjusted to accommodate different levels of competition or sand pit dimensions.

#### NCAA and IAAF:

In the Long Jump, the distance between the takeoff board and the nearer edge of the landing area shall be at least 1 meter and not more than 3 meters. The distance between the foul line and the farther edge of the landing area shall be at least 10 meters.

#### **Triple Jump**

#### NFHS:

High School Girls: 24' High School Boys: 32'

#### Note from NFHS:

Distance from foul line or take off board may be adjusted to accommodate different levels of competition or sand pit dimensions.

#### NCAA:

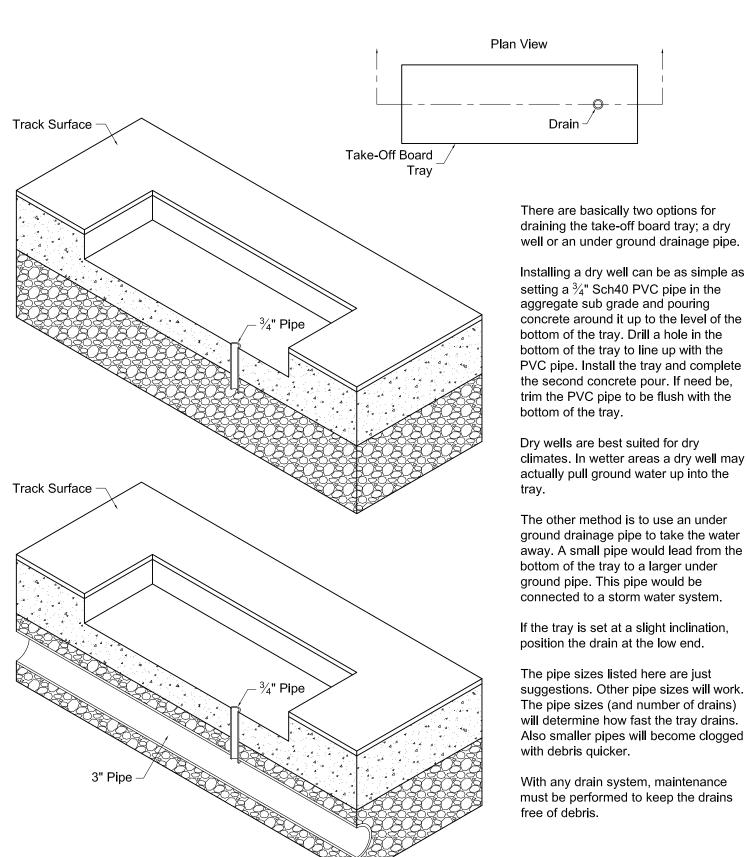
In the Triple Jump, the nearer edge of the landing area shall be at least 11 meters from the foul line for men and 8.5 meters for women. Distances of 12.5 meters and 11 meters, respectively, are recommended.

#### IAAF:

The distance between the take-off line for men and the far end of the landing area shall be at least 21m. For international Competitions, there should be a separate take-off board for men and women. The take-off line shall not be less than 13m for men and 11m for women from the nearer end of the landing area. For any other competition, this distance shall be appropriate for the level of competition.











## **Trubolt Wedge Anchor**

### **INSTALLATION INSTRUCTIONS**









- 1. Using a bit whose diameter equals the anchor diameter, drill hole to any depth exceeding the minimum embedment. Clean hole.
- 2. Assemble anchor with nut and washer so that the top of the nut is flush with the top of the anchor. Drive anchor through material to be fastened so that nut and washer are flush with surface material.
- **3.** Expand anchor by tightening nut 3 to 5 turns, or to the specific torque requirement (see selection chart).