

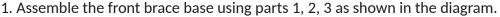
## LBT43 DELUXE LACROSSE BALL REBOUNDER

## **Features:**

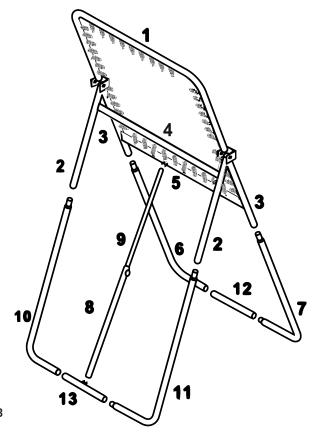
- Dampened rebound surface
- Adjustable steel frame
- 3'W x 8'H

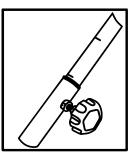


Designed to help hone a player's lacrosse skills, the Champion Sports Deluxe Lacrosse Ball Rebounder features a rebound target on an adjustable frame, allowing players to practice their passing and shooting from multiple angles.



- 2. Assemble the rear brace base using parts 2, 4, 5 as shown in the diagram.
- 3. Connect the front and rear brace bases to the target.
- 4. Bolt part 6 (smaller diameter piece) to the rear of the bottom cross bar of the target.
- 5. Screw the knob handle into part 7 (just a few threads for now).
- 6. Slide part 7 over part 6 and then fasten part 7 to the "u" clamp on part 5.
- 7. Adjust the bounce back to the desired angle and tighten the knob handle firmly.
- 8. Secure the elastic straps of the cover, hooking the clips to the spring holders next to the target.





Insert Pole 9 to the bottom of Pole 8 and adjust or fix the length with the knob.

## **PARTS:**

- Steel Poles 1 to 13
- 1 Net