

Upon completion of the installation of this climbing rope, make sure this instruction sheet is in the possession of the owner or the facility manager, to save for future reference.



Important Safety Instructions



WARNING

Falling from the rope may cause serious injury or death. Use the equipment for its intended purpose only. Read all manufacturer's instructions thoroughly before using the equipment.

SAFETY INSTRUCTIONS

Climbing ropes must be inspected before each use for cuts, excessive fraying or undue wear.

Climbing rope support fittings and hardware must be inspected at least semi-annually for wear, cracks.or loose hardware.

Under no circumstances should defective ropes be used until proper maintenance has been performed or ropes have been replaced.

Always store ropes with ceiling-mounted type rope hoists to prevent use by unauthorized individuals .

SAFETY INSTRUCTIONS

Climbing ropes should be used only when a trained, qualified adult supervisor is present.

Swinging on climbing ropes is absolutely prohibited. Horseplay must not be allowed when individuals are using climbing ropes.

Individuals must not be allowed to climb heights above their skill levels or athletic abilities, to prevent accidental falls or injuries.

Adequate floor padding or landing mats must be provided beneath each climbing rope to help to protect individuals in case of accidental falls Only one person allowed on the climbing rope at a time.

SAFETY INSTRUCTIONS

Do not allow children on or near the exercise equipment .

Inspect the unit carefully for any worn, loose or missing parts, pay close attention to belts, cables and their connections

Use the equipment for its intended purpose only . Do not use accessory attachments that are not recommended by the manufacturer .

Do not wear loose or dangling clothing or jewelry while using the equipment .

NOTICE

Before beginning any fitness program , you should obtain a physical examination .

Read all instructions before using the exercise equipment.

Always warm up adequately prior to engaging in any exercise

Know how to properly perform the desired exercise, be sure that you are familier with the safe exercise technique

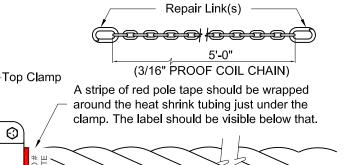
Do not overexert yourself or work to exhaustion If you feel faint , dizzy or experience pain stop exercising immidiately .



CLIMBING ROPES INSTALLATION INSTRUCTIONS

Page 3 of 4

Important Installation Notifications





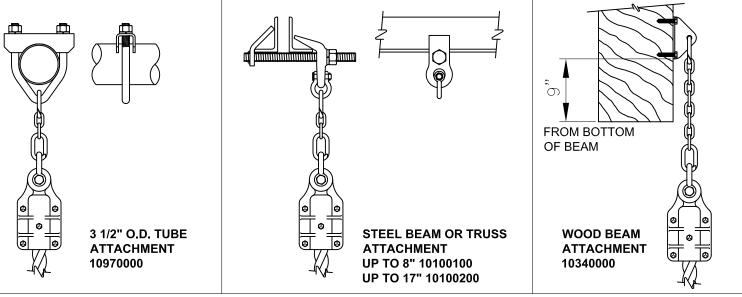
Shackle

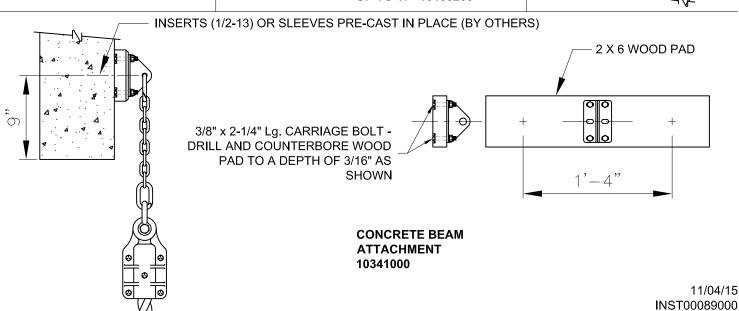
(3)

0

AWARNING

Consult with architect or structural engineer to verify the load capacity of any structure before attaching to it.





Copyright ©2015 by Litania Sports Group, Inc. All rights reserved.



NOTICE

THE FOLLOWING ARE REQUIRED TO INSTALL:



HARD HAT





STEEL TOE WORK BOOTS







Replacement parts:

Contact your local Porter dealer, or:

WARNING: FAILURE TO COMPLY WITH THESE GUIDELINES COULD RESULT IN SERIOUS INJURY OR EVEN DEATH!

THIS WARNING IS GIVEN IN COMPLIANCE WITH CALIFORNIA'S PROPOSITION 65:

WARNING
This product contains chemicals known to the State of California to cause cancer, birth defects or other reproductive harm.