



Model # 60-R34RB



1675 Locust Street Red Bud, IL 62278 Phone: 618-282-8200 Fax: 618-282-8202

### WARRANTY & TERMS

**WARRANTY: 5 Year Limited Warranty on Thermoplastic coated elements.** Ultra Play guarantees all items for one full year to be free of defects in workmanship or materials when installed and maintained properly. We agree to repair or replace, any items determined to be defective. Items specifically not covered by this warranty include vandalism, man made or natural disasters, lack of maintenance, normal weathering or wear and tear due to public abuse.

Damages or loss in transit is the responsibility of the carrier, whether visible or concealed. It is the responsibility of the recipient to assure that the order is received complete. Before signing the delivery receipt, inspect the shipment immediately and completely. Note any damages or shortages on the bill of lading. Damage reports must be filed within 10 days. Ultra Play is NOT responsible for damages or loss in transit. Title to all goods passes to the customer at the time of shipment. Ultra Play will assist in filing claims if the freight arrangements were made by Ultra Play at your request.

**CANCELLATIONS AND RETURNS:** Cancellations are only accepted with approval of Ultra Play. No merchandise shall be returned without a Return Goods Authorization number which is issued by customer service. Any authorized merchandise must be carefully packed and received in saleable condition. A restocking charge of up to 25% will be applied to all returned goods when the error is not the fault of Ultra Play. All returns must be shipped freight prepaid.



### **SAFETY WARNINGS & EQUIPMENT INSPECTION**

- Owners and installers please note these safety warnings and make use of this checklist on a regular basis.
- Follow installation instructions when erecting equipment.
- Ground surfaces around equipment should be restored as needed. Concrete footings should never be exposed. Surface depth should comply with ASTM and CPSC specifications.
- Check for and repair damage caused by wear or vandalism, a major factor in injury causing situations.
- All protruding bolts should be covered or cut off and finished smooth. Sharp edges on pipes should be capped or removed. Check for bent, broken, or severly worn pipe, and replace.
- All equipment should be free of rust and repainted whenever necessary to deter rusting.
- We provide our customers with layout sheets and installation instructions. Please keep on file the specifications sheet that contains the listing of every part used.
- Never add components not intended for use with this product.
- Regular maintenance is necessary in this and all park and recreational equipment to insure the safety of the user.
- Note: Proper maintenance of equipment requires regular tightening of all bolts, nuts, and setscrews.
- Note: Regular checking of all parts, castings, etc. should be made. If a part is broken or worn, it shoud be replaced immediatly.
- Check to be sure all fittings are tight and that bars and pipes do not move.
- Replace all worn S-hooks. S-hooks must be completely closed. Failure to close S-hooks can result in serious injury to the user. NEVER reuse S-hooks.
- Test for free movement of swing hanger and other moving attached parts.
- Check for worn chains and replace them.
- A soft resilient surface should be placed under all swings extending at least twice the height of the top rail both front and back.

### HARDWARE

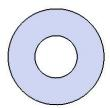




5/16" Washer



3/8" x 1" Machine Bolt



3/8" Washer

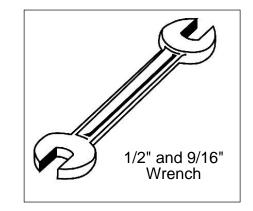



800-45-ULTRA

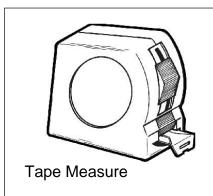
www.ultra-site.com

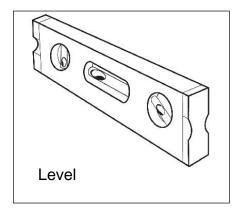
10/9/2015

# TOOLS REQUIRED











800-45-ULTRA

www.ultra-site.com

10/9/2015

Page 5 of 8

# ULTRA SITE PRODUCT SPECIFICATIONS

### 60-R34

Slats: Minimum of 96% commingled post-consumer or post-industrial recycled plastic 2x4. With a maximum of 4% due to various additives including color and UV stabilization to obtain desirable properties. Steel Planks are made from 1-1/2" x 3-1/2" steel oval tubing.

Frame: Rings are 3/16" x 2" flat. Top and bottom plate is laser cut from 1/4" steel. All electrically MIG welded.

Receptacle Coating: TGIC electrostatic powder coated application oven cured.

Receptacle Dimensions: (Fully Assembled) 27" diameter x 49-7/16" high x 32 gallon capacity.

Hardware: Mounting hardware not included. Included hardware to be stainless steel.

#### RB-32 32 GALLON RAIN BONETT TOP

Material: Top plate shall be fabricated from 18 gauge steel flat, spun to form. Vertical posts are 1/2" diameter steel rods. Bonnet top shall be fabricated from 20 gauge steel flat, spun to form. All electrically MIG welded.

Frame Coating: Electrostatic powder coated application oven cured.

Receptacle Dimensions: Center opening shall be an 8" inside diameter. The overall dimensions shall be 23-1/2" diameter x 11" high.

#### PL-32

Trash Liner made from heavy duty plastic.



www.ultra-site.com

# COMPONENTS

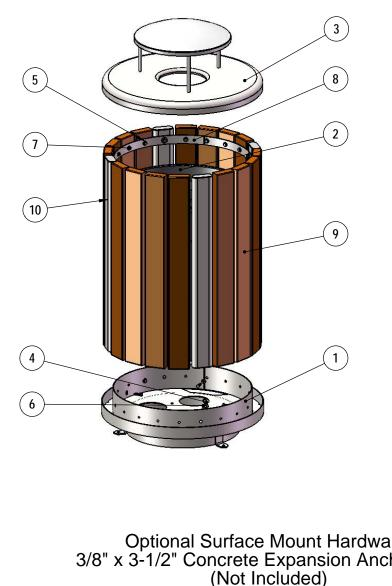
Steps:

- 1. Attach the 60 series oval slats to the bottom ring assembly.
- 2.
- Attach the recycled planks to the bottom ring assembly. Attach the 60 series top ring to the 60 series oval slats and 3. recycled planks. Insert the 32 gal. liner.
- 4.
- 5. Attach the lid.

### NOTE:

Over tightening of Button Head Bolts and Lag Bolts will result in stripping.

	ITEM NO.	PartNo	DESCRIPTION	QTY.
	1	P-01-01-0433	60 Series Bottom Ring Assembly	1
	2	PL-32	32 Gal. Liner	1
	3	P-RBR-55-08	55 Gallon Rolled Rain Bonnet with a 8" opening	1
	4	33-06-0056	3/8" x 1" Machine Bolt (SS)	8
	5	33-02-0007	5/16" SS Washer	32
	6	33-02-0008	3/8" Flat Washer (SS)	8
	7	33-05-0034	5/16" x 1-1/4" lag bolt, SS	32
	8	P-01-01-0427	60 Series Top Ring	1
rdware: Anchor Bolts	9	BRN34-2x4- TR-LB, CDR34-2x4- TR-LB, GRN34-2x4- TR-LB, or GRY34-2x4- TR-LB	2 x 4 Brown Recycled TR Plank (34"), 2 x 4 Cedar Recycled TR Plank (34"), 2 x 4 Green Recycled TR Plank (34"), or 2 x 4 Gray Recycled TR Plank (34")	16
	10	01-01-0681	34" Oval Tube	4
800-45-ULTRA			www.ultra-site.com	



ultra site

# OVERALL DIMENSIONS

