



Model # 978-SP4

10/28/2020 Page 1 of 7



### **SAFETY WARNINGS & EQUIPMENT INSPECTION**

- Owners and installers please note these safety warnings and make use of this checklist on a regular basis.
- Follow installation instructions when erecting equipment.
- Ground surfaces around equipment should be restored as needed. Concrete footings should never be exposed. Surface depth should comply with ASTM and CPSC specifications.
- Check for and repair damage caused by wear or vandalism, a major factor in injury causing situations.
- All protruding bolts should be covered or cut off and finished smooth. Sharp edges on pipes should be capped or removed. Check for bent, broken, or severly worn pipe, and replace.
- All equipment should be free of rust and repainted whenever necessary to deter rusting.
- We provide our customers with layout sheets and installation instructions. Please keep on file the specifications sheet that contains the listing of every part used.
- Never add components not intended for use with this product.
- Regular maintenance is necessary in this and all park and recreational equipment to insure the safety of the user.
- Note: Proper maintenance of equipment requires regular tightening of all bolts, nuts, and setscrews.
- Note: Regular checking of all parts, castings, etc. should be made. If a part is broken or worn, it should be replaced immediatly.
- Check to be sure all fittings are tight and that bars and pipes do not move.
- Replace all worn S-hooks. S-hooks must be completely closed. Failure to close S-hooks can result in serious injury to the user.
   NEVER reuse S-hooks.
- Test for free movement of swing hanger and other moving attached parts.
- Check for worn chains and replace them.
- A soft resilient surface should be placed under all swings extending at least twice the height of the top rail both front and back.

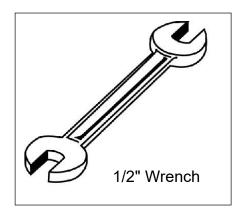
10/28/2020 Page 2 of 7

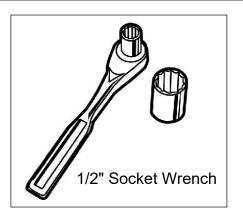
# HARDWARE 5/16" x 2" Button Head Bolt 5/16" Washer 5/16" Kep Nut ultra site

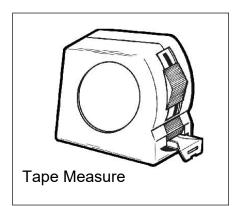
Page 3 of 7 10/28/2020

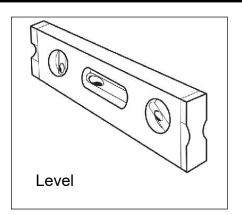
800-45-ULTRA

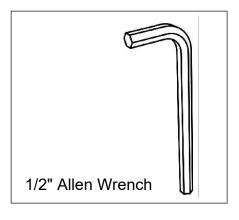
## TOOLS REQUIRED











ultra site.

800-45-ULTRA www.ultra-site.com

10/28/2020 Page 4 of 7

### ULTRA SITE PRODUCT SPECIFICATIONS

# 978-SP4 WILMINGTON BENCH WITHOUT BACK

Seats: 12 gauge die formed flat steel plate with 3/8" square precision punched hole design. End plates are made of 10 gauge flat steel plate. Reinforced with  $3/16 \times 1-1/2$ " flat strip and 1" sch 40 Pipe. Electrically MIG welded.

Frame: Legs are cast aluminum.

Seat & Frame Coating: Steel is sandblasted to near white condition. Coated with zinc rich epoxy primer and top coated with electrostatic powdercoat, oven cured.

Hardware: All stainless steel hardware fasteners.

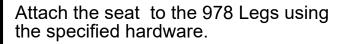
Dimensions: 4' portable/surface mount bench without back. Seat is 24-9/16" wide x 48" long. Seat height is 18-1/2" from the ground to the top of the seat. The overall dimensions are 24-9/16" wide x 27-7/8" tall x 52" long.

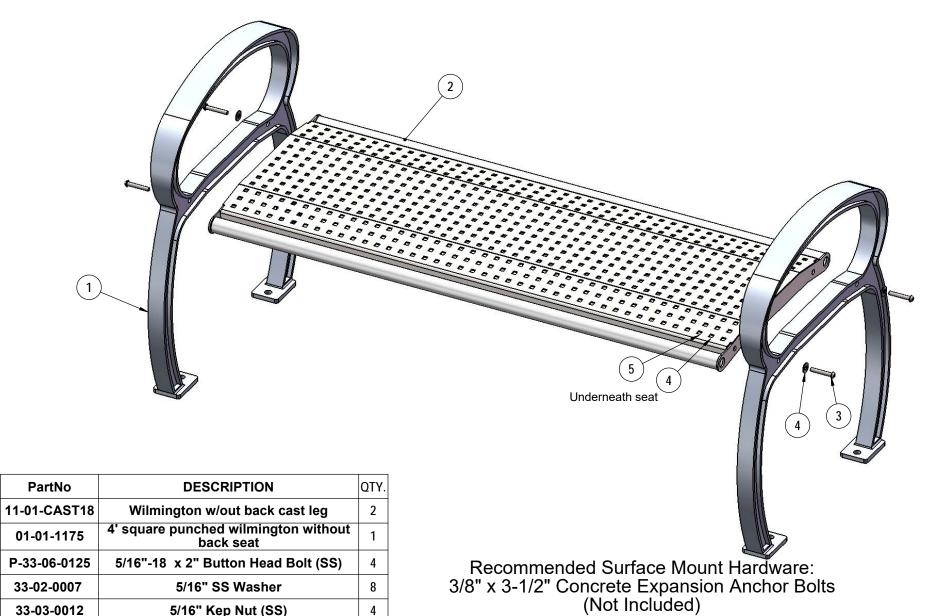


800-45-ULTRA www.ultra-site.com

10/28/2020 Page 5 of 7

### **INSTRUCTIONS**





5/16" Kep Nut (SS)

33-03-0012

ITEM NO.

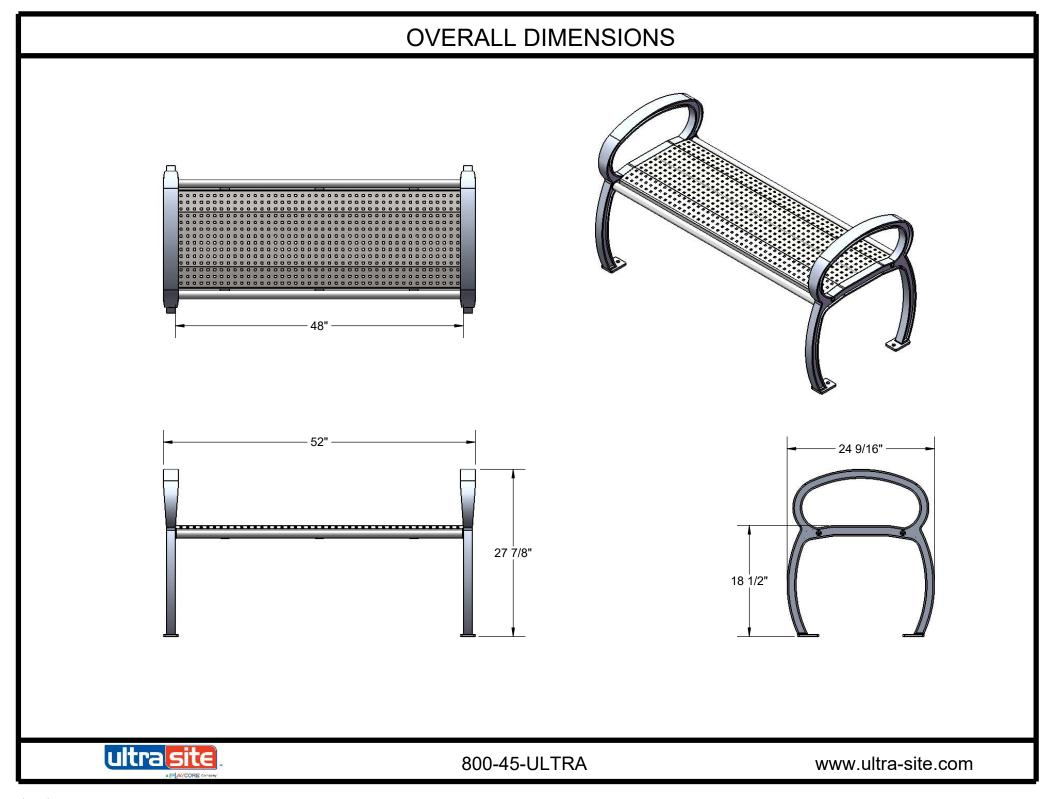
2

3

800-45-ULTRA

www.ultra-site.com

10/28/2020 Page 6 of 7



10/28/2020 Page 7 of 7